

Safe Harbor Statement

This presentation contains forward-looking statements and information that involve risks, uncertainties and assumptions. Forward-looking statements are all statements that concern plans, objectives, goals, strategies, future events or performance and underlying assumptions and other statements that are other than statements of historical fact, including, but not limited to, those that are identified by the use of words such as "anticipates", "believes", "estimates", "expects", "intends", "predicts", "projects" and similar expressions. Risks and uncertainties that could affect us include, without limitation:

- General economic and business conditions in India and other key global markets in which we operate;
- The ability to successfully implement our strategy, our research and development efforts, growth & expansion plans and technological changes;
- Changes in the value of the Rupee and other currency changes;
- Changes in the Indian and international interest rates;
- Allocations of funds by the Governments in our key global markets;
- Changes in laws and regulations that apply to our customers, suppliers, and the pharmaceutical industry;
- Increasing competition in and the conditions of our customers, suppliers and the pharmaceutical industry; and
- Changes in political conditions in India and in our key global markets.

Should one or more of such risks and uncertainties materialize, or should any underlying assumption prove incorrect, actual outcomes may vary materially from those indicated in the applicable forward-looking statements.

For more detailed information on the risks and uncertainties associated with the Company's business activities, please see the Company's Form 20-F for the fiscal year ended March 31, 2015, and Form 6-K for the quarter ended June 30, 2015 and its other filings with the Securities and Exchange Commission. Any forward-looking statement or information contained in this presentation speaks only as of the date of the statement. We are not required to update any such statement or information to either reflect events or circumstances that occur after the date the statement or information is made or to account for unanticipated events

Business Highlights



Highest ever sales and EBITDA performance despite headwinds across businesses



Strong base business

- US Generics: Sustained performance in Injectables portfolio, Valganciclovir and Habitrol®.
- India formulations: Continued momentum. Sales of newly acquired portfolio from UCB in line with expectations.
- Europe: New launches driving profitable growth.
- EM performance impacted by macro-economic uncertainties. Improvement in Russia performance on a sequential basis.



Cost control across COGS and SG&A expenses yielding desired results.



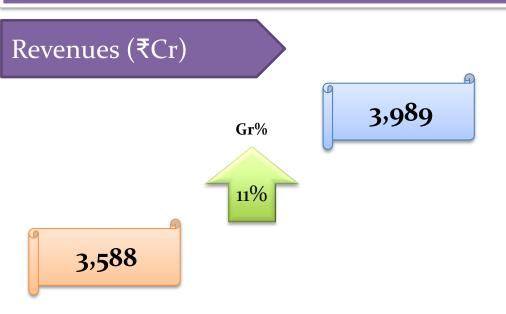
Research & Development

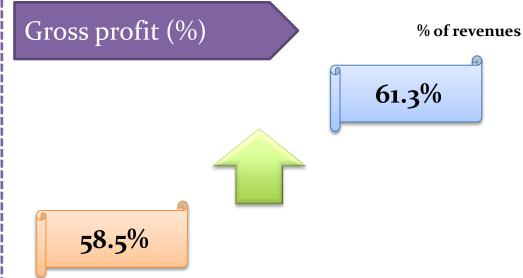
• Two ANDA filings in the US. Cumulatively 76 ANDAs are pending approval of which 18 are expected to be First-to-File.

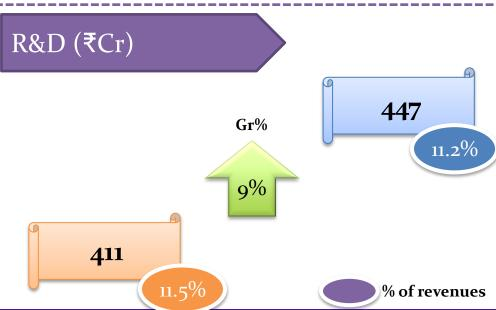
Financial highlights

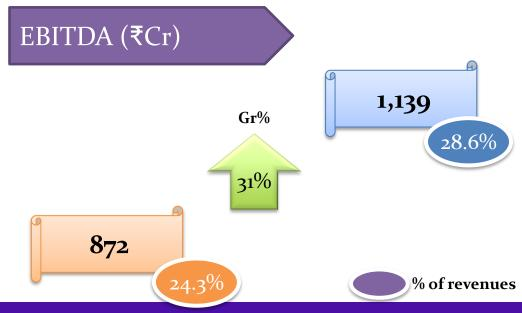


Q2 FY16

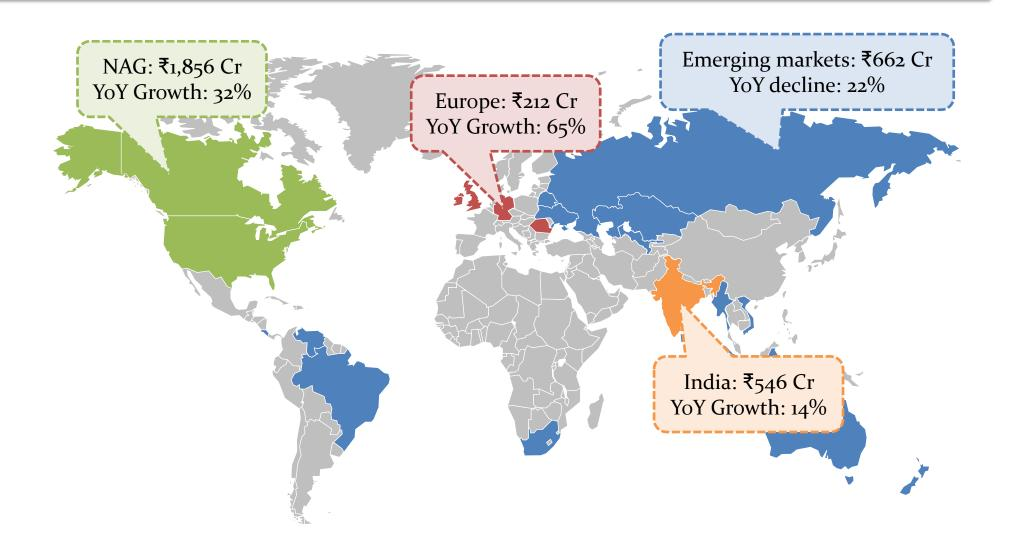




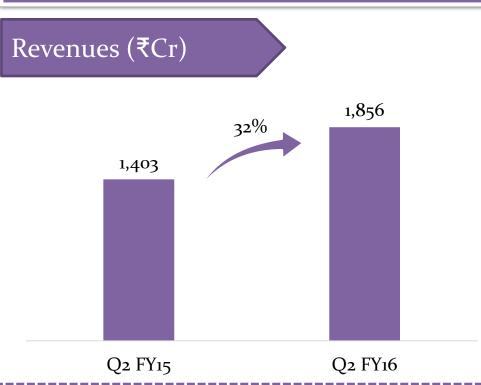




Global generics: Q2 FY16 Revenues of ₹3,277 Cr (YoY 15% Gr)



Global generics: US



Market share

Product	May-15	Aug-15
Decitabine	82%	72%
Azacitidine	52%	51%
Metoprolol	19%	27%
Divalproex ER	18%	21%
Zoledronic Acid (Reclast)	65%	51%
Fondaparinux	54%	51%
Omeprazole DR	17%	16%

ANDA Pipeline





76 pending approvals

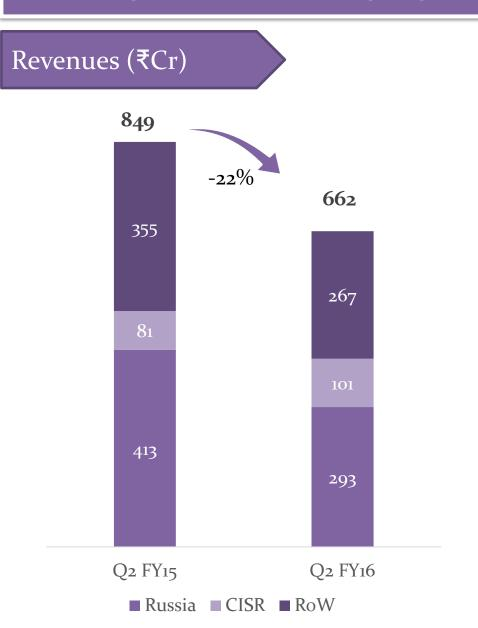


50 Para IV filings



18 First to files

Global generics: Emerging markets



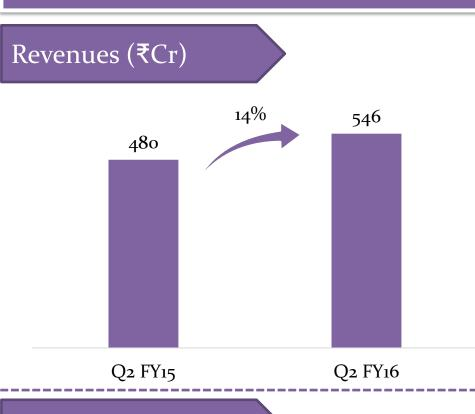
Russia

- ➤ Registered growth of 11% in constant currency terms.
- Focus on mega brands and portfolio augmentation
- ➤ OTC revenues at 40% of total revenues

RoW

➤ Venezuela: Committed to the market. Cautious stand in view of lack of funds repatriation

Global generics: India



India

- > 2 new brands launched
- Select portfolio of products acquired from UCB fully integrated into our supply chain
- Adjusted for some of the despatches which got spilled over to October, growth is quite strong and in line with the trend of recent quarters.

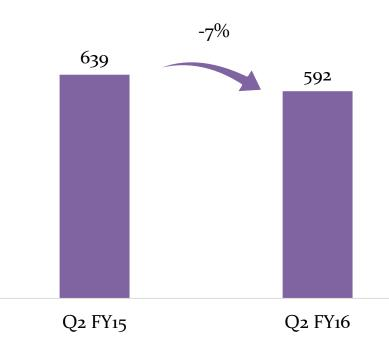
Key product launches





Pharmaceutical services and active ingredients





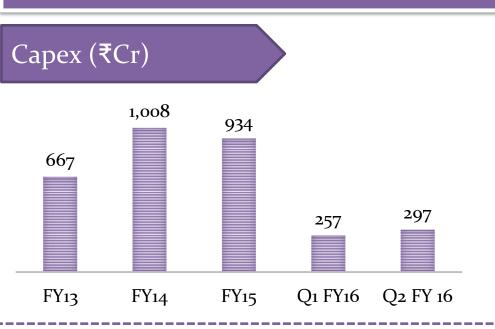
PSAI

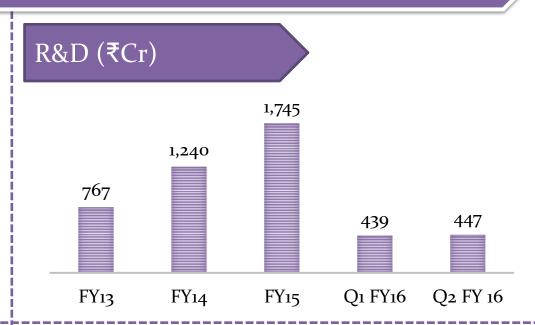
- > 10 DMF filings during the quarter
- Stable performance during the quarter with improved margins sequentially
- Focus on healthy orderbook and pipeline


DMF filings

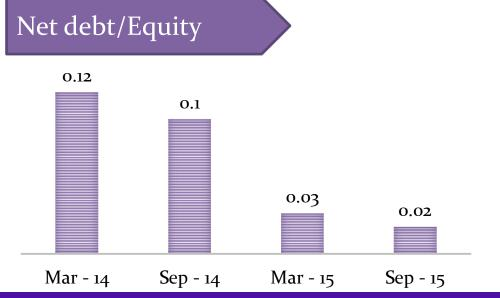
Region	Filings
US	222
Canada	79
Europe	202
RoW	252
Cumulative	755

Capex, R&D and Free cash flows









Key Priorities



Execute on the growth agenda through organic and in-organic means



Achieve the targeted development milestones for complex generics & differentiated products pipeline



Enhancement in quality management systems & infrastructure in the evolving regulatory environment

Q&A SESSION



Thank You

Abridged P&L - Q2 FY16

Particulars (₹ Cr)	Q2 FY16	Q2 FY15	Growth%
Revenues	3,989	3,588	11%
Gross Profit	2,447	2,099	17%
% to revenues	61.3%	58.5%	
SG&A	1,106	1,067	4%
% to revenues	27.7%	29.7%	
R&D	447	411	9%
% to revenues	11.2%	11.5%	
EBITDA	1,139	872	31%
% to revenues	28.6%	24.3%	
PAT	722	574	26%
% to revenues	18.1%	16.0%	

Key Balance sheet items – September 2015

Particulars (₹Cr)	Sep-15	Jun-15
Cash, cash equivalents and other investments	3,405	3,512
Trade receivables	4,284	4,203
Inventories	2,715	2,615
Property, plant and equipment	5,105	4,939
Goodwill and Other Intangible assets	2,415	2,411
Loans & borrowings (current & non-current)	3,707	4,140
Trade payables	1,277	1,145
		000
Equity	12,150	11,888

